



Find My past



LOGO GUIDELINES

THE BASICS

These guidelines relate primarily to the logo and colour palette for the Women's Prize for Non-Fiction.

This includes a section about using our branded sticker designs.

This document is regularly reviewed, and is subject to change, as we respond to a dynamic digital and media landscape.

Updated 9 February 2024



CONTENTS

THE LOGO		BRANDED STICKERS
Primary logo lockup	4	Scheduling promotional activities
Logo variations	5	Branded examples
Unlocking the logo elements	6	Using printed stickers
Logo misuse	8	Using the sticker design on book jackets and social media
Our colour palette	9	
Non-Fiction colour specs	10	
		Contact information

12

14

15

16

17



RESOURCES

A list of assets (artwork files) is detailed within each section. If you need alternative file formats, or if you have any questions about artwork or branding, please contact:

Peta Phipps, Art Director, Women's Prize Trust peta@womensprize.com

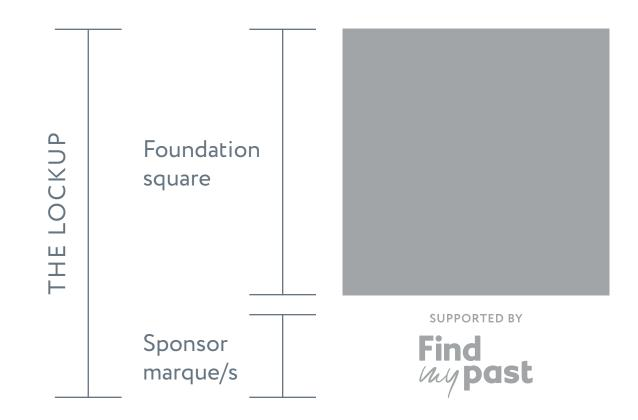


THIS IS THE PRIMARY LOGO LOCKUP



The relative size and position of the elements in the logo lockup are fixed and should not be changed.

The diagram on the right shows the size of the sponsor marque/s relative to the square logo.



See page 6 for information about working with the unlocked elements of the logo.

EXCLUSION ZONE

The exclusion zone is a protected area around the logo. Never encroach the exclusion zone with any other message or text.



The diagram on the left is a guide to the protected area – shown here in white – around the logo.

This clear space is proportional to the logo. We use the two diagonal blocks (from the 'W' symbol) as a visual guide to clear space.

Protected area

WOMEN'S PRIZE FOR NON-FICTION Issued 9 February 2024

LOGO VARIATIONS

The primary logo lockup looks best against a white or pale colour background.

If you are using the logo on a darker background, or against colour photography, please use a version with the sponsor/s marque in white.

W ASSETS

Digital versions

RGB files supplied in both vector format (ai) and png

Primary logo lockup

Lockup with white sponsor/s

Lockup in white

Black / Mono







Find My past

Use one of these versions to ensure legibility if the logo is being placed over a dark background.

For printing in black and white

Small line logo

This is a simplified version of the logo lockup and may be used where space is very limited and/or the logo needs to be used at a very small size.

Please note that this version of the logo does not include a date/year.









UNLOCKING THE LOGO ELEMENTS


When the logo is used at a smaller size, the sponsor marque/s are **unlocked** and moved away from the square logo.

The sponsor marque/s can then be used at a larger size (proportionally) to ensure maximum visibility for our sponsors. The sponsor marque is moved to an endorsement position along the bottom edge of the design.



These files are in a folder called: 'unlocked elements' RGB files supplied in both vector format (ai) and png

LOGO LOCKUP



This is an example of a design using the primary logo lockup.

LOGO ELEMENTS UNLOCKED



This is an example of a design using the unlocked logo elements. The sponsor marque is used at a larger size (proportionally) and moved to the bottom edge of the design.

Note: The sponsor marque/s should remain in central alignment to the Women's Prize square logo.

WOMEN'S PRIZE FOR NON-FICTION Issued 9 February 2024

THE LOGO

This is another example of how the separate (unlocked) logo elements can be used in a layout.





LOGO MISUSE

Please take special care when using the logo.

OUR LOGO IS OUR MOST VALUABLE ASSET

Do not attempt to redraw or recreate any element of the logotype. Use the approved digital files of the artwork supplied by the Women's Prize.



mypast

Do not change the transparency of the logo.



Do not change the colours.







Do not use drop shadows or any other effects.





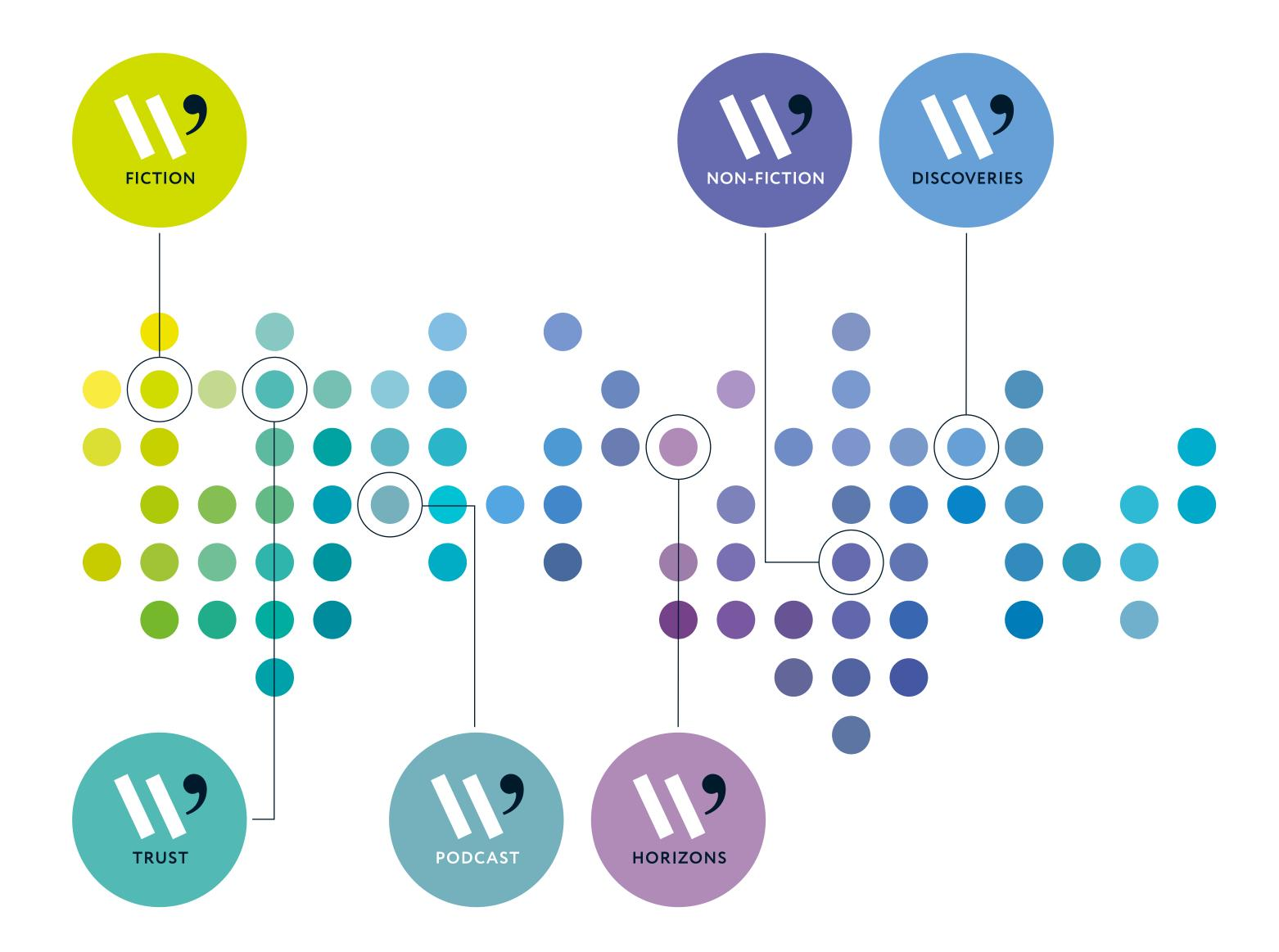
Do not change the proportions of the logo lockup or distort the logo.



COLOUR

We use our expanded colour palette to differentiate the individual prizes and programmes.

The colours create a unique, identifiable and harmonious identity.







10




INDIGO

C68 M59 Y0 K0 R102 G107 B176 #666bb0



INK

C100 M82 Y51 K69 R0 G26 B44 #001a2c



WHITE

C0 M0 Y0 K0 R255 G255 B255 #ffffff



Issued 9 February 2024

USING OUR
BRANDED STICKER
DESIGNS







PROMOTION

SCHEDULING PROMOTIONAL ACTIVITIES

The 'sticker' design can be used on book jackets as well as on social media, marketing, advertising and publicity.

We encourage publishers, booksellers, libraries and influencers to use the logo to promote these brilliant books and the amazing women who wrote them.

Please note that we operate strict embargoes around announcement timings. Any information shared with you in advance should be treated in the strictest of confidence and no promotion is to be made public in advance of the embargo.

KEY DATES



^{*} The exact time of the winner announcements will be shared closer to the date.



LET'S GET PEOPLE
READING, LISTENING TO,
AND TALKING ABOUT,
THESE BRILLIANT BOOKS...

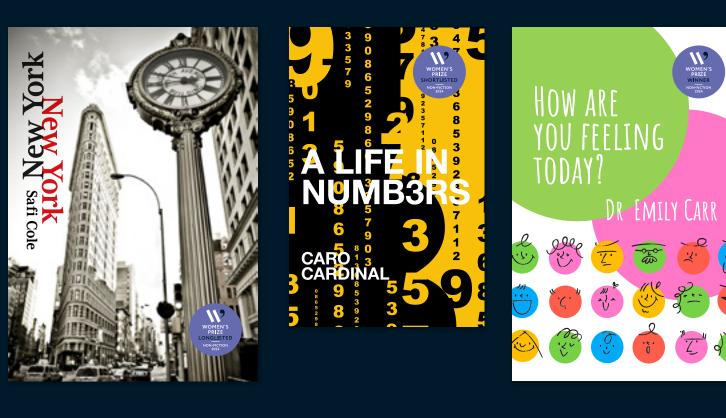


PROMOTION

Use the logo to showcase the achievements of your authors and promote their brilliant books.

These are **examples** of how you can use the 'sticker' design on book jackets and within marketing/advertising campaigns.

ON BOOK JACKETS




ON SOCIAL MEDIA







ON POSTERS



Please note: these images have been created as examples of logo branding. (They are not real books!). Designs: ©Women's Prize. Illustrations and photography: Shutterstock.



USING PRINTED STICKERS

We have supplied artwork files that you can give to your printer to produce sheets, or rolls, of stickers.

Stickers are available for **longlisted** and **shortlisted** titles, as well as the **winner**.









ASSETS

Longlist_35mm_sticker_NonFic_WP24_CMYK.ai Longlist_35mm_sticker_NonFic_WP24_RGB.ai

Shortlist_35mm_sticker_NonFic_WP24_CMYK.ai Shortlist_35mm_sticker_NonFic_WP24_RGB.ai

Winner_35mm_sticker_NonFic_WP24_CMYK.ai Winner_35mm_sticker_NonFic_WP24_RGB.ai

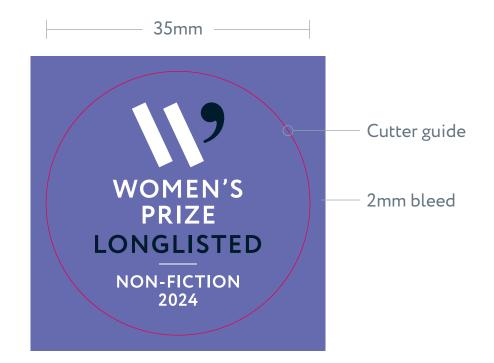
ARTWORK

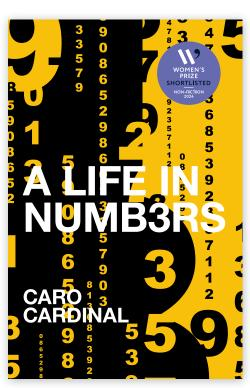
Our standard sticker format is a 35mm (diameter) circle. The artwork is fully scalable so may be adjusted for different sizes e.g. 37mm, 50mm etc.

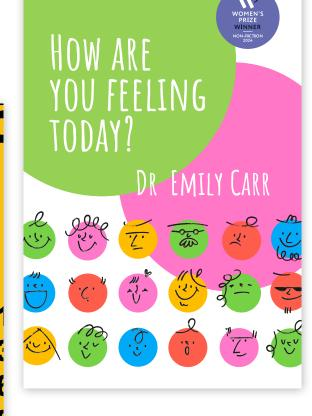
Always use the artwork files provided and please don't alter the colours or design in any way.

File types:

- vector format (.ai)
- CMYK and RGB versions








POSITIONING

Our preferred position for the sticker is **top right**.

The exception to this is where the sticker may obscure the title or author name.

In this case, please use your judgement to position the sticker and avoid placing it over a key element of the cover design. (See below)



In this example the sticker is placed lower down on the cover – to avoid obscuring the clock face.

ruary 2024

STICKERS

USING THE STICKER DESIGN ON BOOK JACKETS & SOCIAL MEDIA

Our logo is our most valuable asset.
Please do not alter it in any way, and only use files supplied by the Women's Prize.



16

When using the logo (sticker design) on a book jacket please email a proof for approval to:

Peta Phipps, Art Director, Women's Prize Trust peta@womensprize.com









BOOK JACKETS

The sticker logo can be incorporated into the design of your printed book jacket or on a digital promotion.

Our preferred position for the sticker is **top**, **or bottom**, **right** (see examples). However, we appreciate that this is not always possible and we ask that you use your judgement.

Please send a proof of the cover design, incorporating the logo, to: peta@womensprize.com





POSITIONING

The logo should always be used in a prominent position.

Minimum sizes:

Print: 30mm (standard: 35mm)

Digital: 200px



Longlist_logo_NonFic_WP24_CMYK.ai Shortlist_logo_NonFic_WP24_CMYK.ai Winner_logo_NonFic_WP24_CMYK.ai


Digital


Longlist_logo_NonFic_WP24.png Shortlist_logo_NonFic_WP24.png Winner_logo_NonFic_WP24.png

Issued 9 February 2024

SOCIAL MEDIA

The sticker logo can be used on social media, video and on your website.









WOMEN'S PRIZE FOR NON-FICTION

TALK TO US

Please contact us if you have any questions about the logo or the digital files supplied.

We do not require sign-off for every document or design that incorporates the logo, with the exception of book jackets incorporating the longlisted, shortlisted or winner sticker design (see page 16 of this document).

But please feel free to get in touch if you are unsure about logo size or placement, we are always happy to review any artwork or documents implementing the logo.

Please send any queries about artwork or branding to:

Peta Phipps, Art Director, Women's Prize Trust peta@womensprize.com









Find my past











JOIN THE CONVERSATION

womensprize.com @WomensPrize #WomensPrize



ICONIC